# DR. VIRENDRA SWARUP EDUCATION CENTRE, N-BLOCK, KIDWAI NAGAR, KANPUR Class -1

## **SUMMER HOLIDAY HOMEWORK [2024-25]**

## **ENGLISH** -

- 1. Children need to read the story given to them according to their roll numbers and make two pages in a scrap book:-
- Page 1 Write the entire story in your words in 10 to 12 lines .
- Page 2 Answer the question given below along the story in 8 to 10 lines in your words .
  - ➢ Roll nos. [1 10] "THE GOLDEN TOUCH"

**Question** – What would have happened if King Midas would have touched himself instead of his daughter?

➤ Roll nos. [11 – 20] - "THE THREE LITTLE PIGS"

**Question** – What would have happened if the third pig would have not allowed the first and the second pig to enter his house?

➢ Roll nos. [21 – 30] - "THE GOLDEN EGG"

**Question** – What would have happened if the farmer would have not been greedy and not cut the hen half?

Roll nos. [ 31 and above ] - "THE HARE AND THE LION"

**Question** – What would have happened if there would have been another real lion inside the well?

- 2. Visit a park or a zoo with your family members.
- > Make a scrap book of 3 pages . Also, give a tittle to your scrap book related to your visit or memory .
- → The cover page should also be related to the content you put in .

Make it as creative as you can.

- Page 1 Paste a picture of the best memory you created there and write 5 lines describing it
- <u>Page 2</u> Draw, label and colour any two things you saw there and write one sentence about each picture.
- <u>Page 3</u> Write your views in 2-3 lines whether this idea of visiting somewhere and gathering memories together in a written form is a good idea or not.
- 3. Time to Write Book- Do page nos. 1 to 15.

## MATHS-

- 1. Draw a rainbow in a scrapbook showing all the seven days of the week .
- 2. Learn tables 2 to 5

## **SOCIAL STUDIES -**

Make a family tree and paste pictures of your family members in a scrap book .

OR

Make a beautiful house, using material such as ice-cream sticks, broom, straw, pulses, wool etc in a scrap book .

## **SCIENCE -**

Explore nature: Go on a nature walk around the house with a family member and look for different things and observe what are living things and non-living things.

In a scrap book make two pages -

<u>Page 1</u> - Paste pictures of any five living things which you have observed. Also, give reason that why they are called living things.

<u>Page 2</u> - Paste pictures of any five non-living things. Mention why they are called non-living things.

#### **COMPUTER -**

Draw/ pastedifferent types of computers in your computer notebook .

#### HINDI -

# कहानी-"<u>बोलने वाली गुफा "</u> पंचतंत्र)

🕨 इस कहानी को पढ़कर निम्नलिखित प्रश्न का उत्तर देते ह्ए कहानी को अपने शब्दों में लिखिए |

प्रश्न- यदि आप इस कहानी में लोमड़ी के स्थान पर होते तो शेर से बचने के लिए क्या उपाय करते ?

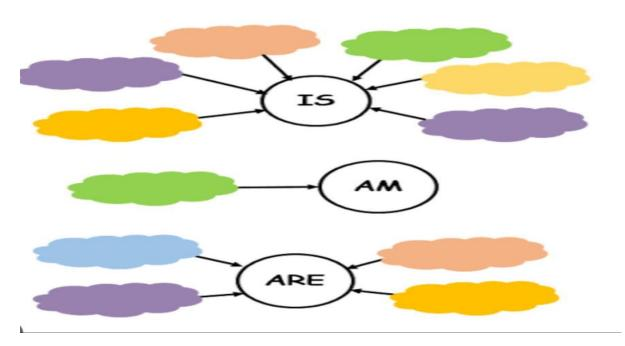
# Dr. Virendra Swarup Education Centre, N-Block, Kidwai Nagar, Kanpur

# Class-1

# **SUMMER HOLIDAY HOMEWORK [2024-25]**

Subject : English


Name:	_ Section :	Roll no.:
Q.1. Fill in the blanks with in / on / under -		
1. The eggsare the nest .		
2. The books the table .		<b>4</b>
3. A bird is the branch of a tree		adorlined words
Q.2. Fill in the blanks with the opposite gene		
1. Mr and Ms Dua are <u>husband</u> and		·
2. My <u>niece</u> and are lea	rning to danc	е.
3. I love to play with my brothers and		·
Q.3. Fill in the words in the clouds from the box below-		
Seema , you , goats , we , Rohit ,	Sneha , it	, he , she , box ,they



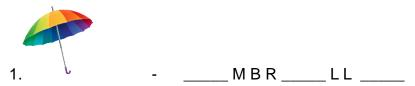
# Q.4. Complete the sentences by writing the opposites of the underlined words-

- 2. My grandfather is old but my uncle is \_\_\_\_\_\_.
- 3. Giraffe is tall but a dwarf is \_\_\_\_\_\_.

## Q.5. Write the babies of the animals given below -



# Q.6. Identify the pictures and fill in the missing letters with vowels-



3.



- W \_\_\_\_ T \_\_\_ R M \_\_\_ L \_\_\_ N

# Q.7. Find out and encircle the hidden words-

whale , bear , dog , fish , cow

